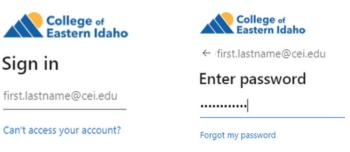
How to pay online



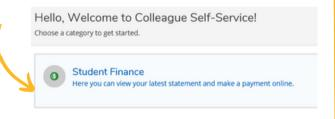
1: On the <u>CEI Website</u> go to your Student <u>Self-Service Page</u> under 'Quicklinks'



2: Login using your CEI email and password



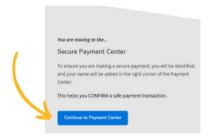
3: Click on 'Student Finance'



4:Click on 'Make a Payment'

А	ccount Overview			•
	Amount Overdue	\$0.00		
	Total Amount Due	\$0.00	Make a Payment	V
	Total Account Balance	\$0.00	Account Activity	

5: Continue to 'Secure Payment Center'



6: Click on 'Make a Payment'



7: Select the term you are paying for and then enter your payment information!

CONTACT US FOR MORE INFO



ashier.office @cei.edu

NEED HELP LOGGING INTO SELF SERVICE?

**** 208-535-5444

Important Websites:

CEI Website: www.cei.edu

Student Self-Service: https://colssprod.ec.cei.edu/Student/Finance

Secure Payment Center

Student Account Center

- View and print your student statement
- Check your account balance
- Make a payment towards your balance with electronic checks (ACH) and credit/debit cards
- View your payment history
- Store your payment methods for quick and easy payment
- Authorize parents and others to view your account information, and make payments on your behalf

Payment Plan Management

- Enroll in a payment plan so you can pay your balance in installments
- View your current payment plan status
- Make a payment toward one of your installments
- Schedule future installment payments

Refunds

 Enroll in direct deposit so that refunds can be deposited into your account electronically